Oasis Elementary SAC Meeting



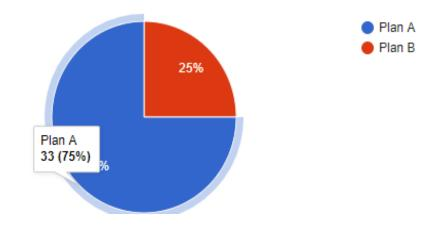
January 16, 2018

A+ Funds Distribution

Indicate your vote for our A+ Funds Distribution

44 responses

and a





January 22, 2019



Oasis Middle School Open House is for current 5th grade students looking for a perfect middle school home.

There will be a presentation by our Principal, Mr. Hopper, at 6:00 p.m. All of our teachers will be present to answer your

questions. Classrooms will be open for you to see the learning environment.

Online Resources

- Moby Max: Includes Reading, Science and Social Studies
- Reflex Math: Math Fact Fluency Practice
- Student can access with username and passwords provided by their teachers
- There is a link to these resources under <u>Student Portal</u>.

2018-2019 Goals

Science

Care.

- Increase Proficiency by 2%
 - From 68 to 70
- ELA
 - Increase Proficiency by 2%
 - From 75 to 77
 - Increase Learning Gains by 2%
 - From 63 to 65
 - Increase L25 Learning Gains by 3%
 - From 62-65

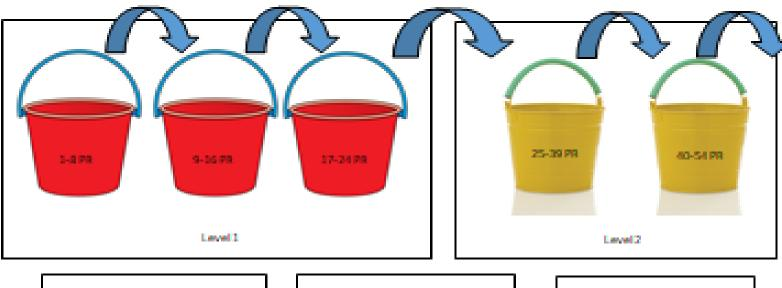
2018-2019 Goals

Math

- Increase Proficiency by 2%
 - From 79 to 81
- Increase Learning Gains by 2%
 - From 67 to 69
- Increase L25 Learning Gains by 3%
 - From 58 to 61

Review: STAR/FSA ELA Buckets

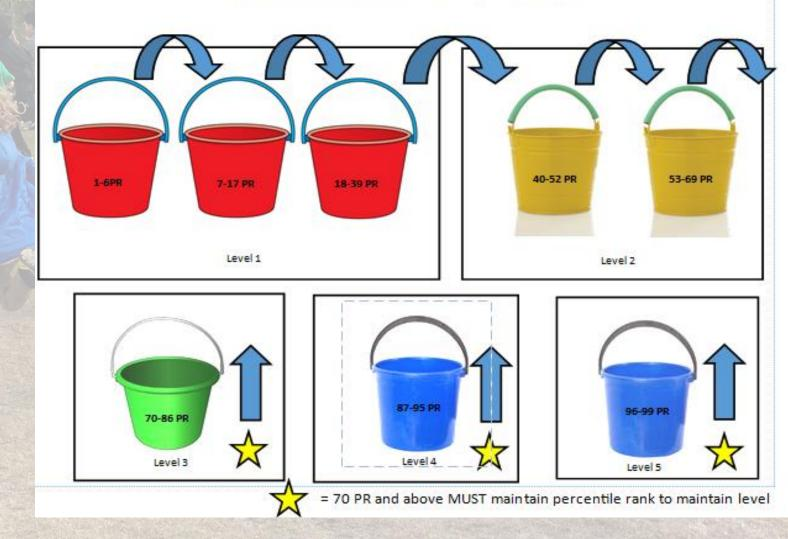
STAR Reading Percentile Rank and Achievement Levels





Review:STAR/FSA Math Buckets

MATH Percentile Rank and Achievement Levels



Get off Your "A"

Bath an Alan

10 million

Curt

STAR RDG

0

STAR Level Aug STAR Oct STAR Dec STAR 1a (0-8%) 5 10 11 1b (9-16%) 16 4 2 1c (17-24%) 8 6 4 2a (25-39%) 19 10 17 2b (40-54%) 16 18 9 3 (55-74%) 35 38 33 4 (75-90%) 26 32 42 5 (91-99%) 8 25 19 Total L3+ 69% 50% 69%

STAR RDG

STARMath

STAR Level	Aug STAR	Oct STAR	Dec STAR
1a (0-8%)	2	2	2
1b (9-16%)	4	4 0	
1c (17-24%)	6	6 0	
2a (25-39%)	21	9	3
2b (40-54%)	22	14	11
3 (55-74%)	33	28	28
4 (75-90%)	26	39	36
5 (91-99%)	22	45	58
Total L3+	60%	82%	87%

STAR Level	Aug STAR	Oct STAR	Dec STAR
1a (0-6%)	0	0	0
1b (7-17%)	0	0 0	
1c (18-39%)	3	0	0
2a (40-52%)	3	1	0
2b (53-69%)	5	2	1
3 (70-86%)	6	7	7
4 (87-95%)	1	7	10
5 (96-99%)	1	3	2
Total L3+	42%	85%	95%

STAR RDG

STAR MATH

STAR Level	Aug STAR	STAR Oct STAR	
1a (0-8%)	0	0	0
1b (9-16%)	5	0	0
1c (17-24%)	6	0	0
2a (25-39%)	19	4	2
2b (40-54%)	11	12	11
3 (55-74%)	41	36	36
4 (75-90%)	35	50	48
5 (91-99%)	21	33	43
Total L3+	70%	88%	91%

STAR Level	Aug STAR	Oct STAR	Dec STAR	
1a (0-6%)	1	0	0	
1b (7-17%)	4	1	0	
1c (18-39%)	23	9	4	
2a (40-52%)	20	11	15	
2b (53-69%)	30	26	28	
3 (70-86%)	(70-86%) 34 43		36	
4 (87-95%)	14	30	33	
5 (96-99%)	10	19	19	
Total L3+	43%	66%	65%	

STAR RDG

STAR MATH

STAR Level	Aug STAR	Ig STAR Oct STAR	
1a (0-8%)	0	0	0
1b (9-16%)	4	0	0
1c (17-24%)	10	1	4
2a (25-39%)	16	10	5
2b (40-54%)	22	16	20
3 (55-74%)	43	43	38
4 (75-90%)	36	54	56
5 (91-99%)	10	17	17
Total L3+	63%	81%	79%

STAR Level	Aug STAR Oct STAR		Dec STAR
1a (0-6%)	0	0	0
1b (7-17%)	2	2 1	
1c (18-39%)	16	7	6
2a (40-52%)	18	9	10
2b (53-69%)	30	20	16
3 (70-86%)	43	38	48
4 (87-95%)	25	47	40
5 (96-99%)	7	19	14
Total L3+	53%	74%	74%

STAR RDG

STAR MATH

2	STAR Level	Aug STAR	Oct STAR	Dec STAR	STAR Level	Aug STAR	Oct STAR	Dec STAR
No.	1a (0-8%)	0	0	0	1a (0-6%)	0	0	0
	1b (9-16%)	3	2	0	1b (7-17%)	0	0	0
4	1c (17-24%)	2	2	2	1c (18-39%)	1	0	0
-	2a (25-39%)	21	10	8	2a (40-52%)	4	2	2
_	2b (40-54%)	22	21	23	2b (53-69%)	3	5	2
	3 (55-74%)	31	27	26	3 (70-86%)	7	5	8
	4 (75-90%)	39	45	55	4 (87-95%)	5	6	7
	5 (91-99%)	25	35	25	5 (96-99%)	4	7	6
	Total L3+	66%	75%	76%	Total L3+	67%	72%	84%

STAR RDG

		Dec STAR
1	1	3
3	1	2
3	6	5
27 15		15
31	31	29
45	34	49
32	43	35
2	2 12	
55%	62%	63%
	3 27 31 45 32 2	3 1 3 6 27 15 31 31 45 34 32 43 2 12

STAR MATH

	STAR Level	Aug STAR	ug STAR Oct STAR	
	1a (0-6%)	0	1	0
	1b (7-17%)	4	2	2
10000	1c (18-39%)	8	3	5
ALL SAL	2a (40-52%)	18	6	7
and the	2b (53-69%)	42	29	22
1 1 1 1 1 1 1 1 1 1 1 1 1 1 1 1 1 1 1	3 (70-86%)	35	50	42
11111111111	4 (87-95%)	31	41	46
A CONTRACTOR	5 (96-99%)	6	12	18
A STORAGE ST	Total L3+	50%	72%	75%
9				

3-5 ELA Proficiency & 4 & 5 Learning Gains

ELA 3-5 Proficiency

	BL	Q1	Q2	Q3	Q 4
GR03	63	81	79		
GR04	66	75	76		
GR05	55	62	63		
AVG	61	73	73		
GOAL	77	77	77		
Difference	-16	-4	-4		

ELA 4 & 5 Learning Gains

		Q1	Q2	Q3	Q4
	GR04	70	69		
	GR05	56	54		
	AVG	63	62		
	GOAL	65	65		
CONTRACTOR OF THE OWNER	Difference	-2	-3		

3-5 Math Proficiency & 4 & 5 Learning Gains

Math 3-5 Proficiency

Math 4 & 5 Learning Gains

a torally	n n 201	10 hours			
	BL	Q1	Q2	Q3	Q4
GR03	53	73	74		
GR04	60	70	76		
GR05	50	72	75		
AVG	61	72	75		
GOAL	81	81	81	81	81
Diff	-20	-9	-6		

	Q1	Q2	Q3	Q4
GR04	71	71		
GR05	67	66		
AVG	69	67		
GOAL	69	69	69	69
Diff	+0	-2		

Strategies Going Forward

- **O Differentiated Professional Development**
- Targeted Tutoring
- Resource and Classroom Teachers
 - Look at students who are not demonstrating Learning Gains
 - Review strategies used so far
 - Create a plan and CHANGE THE STRATEGY for these students
 - \odot Data Chats

Tracking our Goal Progress

Contract and the loss		ELA Achievement	ELA Learning Gains	ELA Learning Gains of the Lowest 25%	Math Achievement	Math Learning Gains	Math Learning Gains of the Lowest 25%	Science Achievement	Total Points
No The	17.18 FSA Results	75	63	62	79	67	58	68	472
	18.19 GOAL	77	65	65	81	69	61		
	October STAR	73	63		72	69			
N. Control	DIFF:	-4	-2		-9	0			
of the second	December STAR	73	62	60	75	67	71	(68)	476
Town in	DIFF:	-4	-3	-5	-6	-2	+10		

*Science score in the December row is only a projection based on last year's score.